# DHA 90-4064-003

## **Enhanced Sunlight Readable & NVIS Compatible Display Head Assembly**

GENERAL SPECIFICATION	IS
Display Diagonal Size	6.5" (165.1 mm)
Resolution	1024 x 768 (XGA)
Aspect Ratio	4:3
Refresh Rate	60 Hz
Contrast Ratio	850:1
Weber Contrast	22.25:1
Display Colors	16.7 M
Color Gamut	53% NTSC
LCD Technology	Si TFT Active Matrix
Response Time (R/F)	16 ms
Horizontal Viewing Angle	±80°
Vertical Viewing Angle	+80° Up, -60° Down

ELECTRICAL SPECIFICATIONS		
LCD Interface	LVDS	
LCD Voltage	3.3 VDC	
LCD Maximum Power	1.35 W	

BACKLIGHT SPECIFICATIONS		
Maximum Brightness	3950 cd/m <sup>2</sup>	
Maximum Power	16.5 W	
Uniformity	75.3%	
LED Driver	21-360 (recommended)	

ENVIRONMENTAL SPECIFICATIONS		
Operating Temperature	-20°C to 70°C	
Storage Temperature	-30°C to 80°C	

RELIABILITY	
Shock	54 G, 11 ms, 1/2 Sine Wave
Vibration	2 G (5–100 Hz)

NVIS SPECIFICATIONS
MIL-STD-3009 NVIS White
MIL-STD-3009 Radiance Class B

SPECIAL FEATURES		
TYPE	DESCRIPTION	
Dual Mode	High brightness and NVIS-compatible backlight modes	
Industrial Grade	Long product life cycle and configuration control	
LCD Value Add	Twin LED rails, light guide, P-frame, optical films, LCD bezel and enclosure under General Digital control	



The 90-4064-003 6.5" display has been optically enhanced to meet specialized needs.



### **Weber Contrast vs Power**

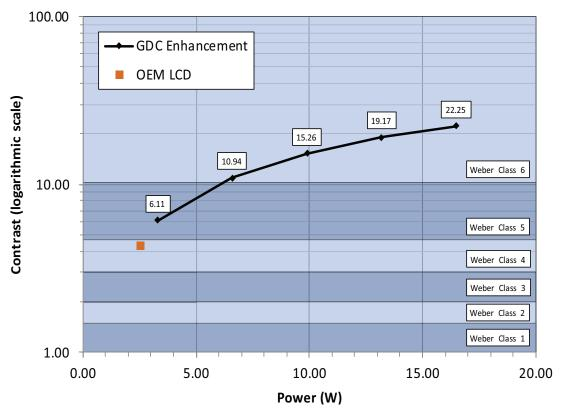


Figure 1: Weber Contrast vs Power (reference Notes 1, 3, 4 on page 3)

#### WHAT IS WEBER CONTRAST?

Weber contrast is an important attribute to consider when selecting a display for use in high ambient brightness environments. Unlike the standard contrast value, which is measured in ideal conditions (dark room), the Weber contrast is measured under the simulated effects of direct sunlight (10,000 fc direct and 2,000 fL Lambertian light sources). General Digital determines and records the Weber contrast using the test procedure described in MIL-L-85762A. To simplify and quantify the engineering challenge of qualifying a panel for use in high ambient brightness conditions, we created our own unique metric (Weber Class), which is derived directly from Table II of MIL-L-85762A. This data establishes that the larger the Weber Class number, the better the display will perform in high ambient brightness conditions.

#### WEBER CONTRAST LOOKUP CHART

DISPLAY CLASS	CONTRAST RANGE	SHORT DESCRIPTION	IDEAL APPLICATIONS
Class 1	0.00 to 1.49	Not sunlight readable	Not suitable for direct sunlight use
Class 2	1.50 to 1.99	Numeric <b>only</b>	Useful for numerics only in direct sunlight
Class 3	2.00 to 2.99	Alphanumeric	Useful for characters and numerical data
Class 4	3.00 to 4.659	Graphic symbols and alphanumerics	Useful for characters, numerical data and static images
Class 5	4.66 to 10.29	Acceptable video performance	Useful for characters, numerical data, static images and low quality video (6 $\sqrt{2}$ shades of gray with counting off as 1)
Class 6	10.3 and higher	Best case video performance	Useful for characters, numerical data, static images and high quality video (eight or more $\sqrt{2}$ shades of gray with counting off as 1)

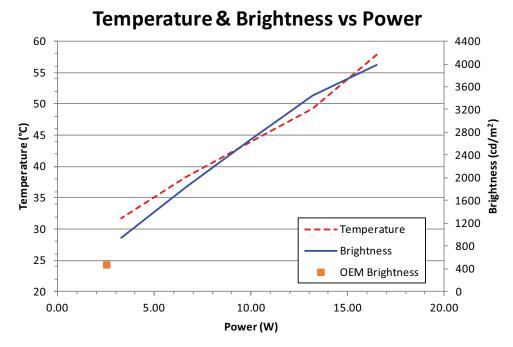


Figure 2: LCD Temperature and Brightness vs Backlight Power (reference Notes 1, 2)

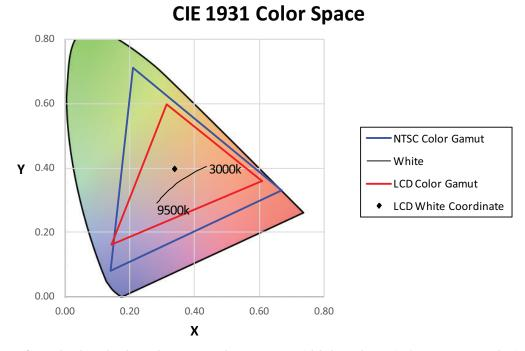
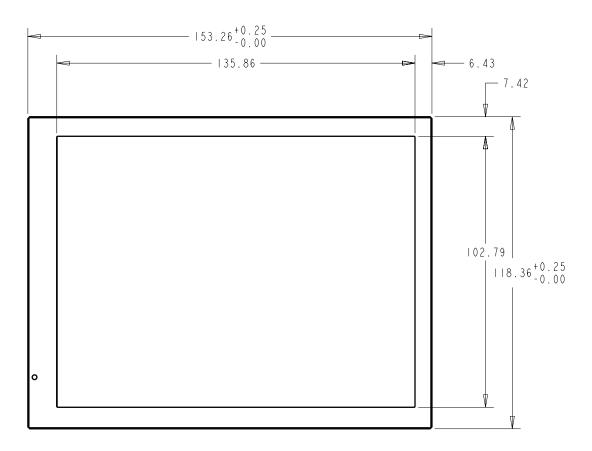


Figure 3: LCD RGB Color Coordinates Compared to NTSC Color Space (reference Notes 1, 3, 4)

#### **NOTES**

- 1) Data recorded at an ambient temperature of 25°C.
- 2) Temperature on rear panel on the center of the Day Mode LED Rail.
- 3) Weber Contrast calculated IAW MIL-L-85762A.
- 4) Measurements taken with antireflective film and ESR overlay.

## **DHA** 90-4064-003



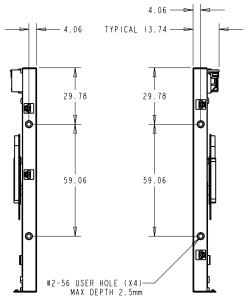


Figure 4: Display dimensions (unit of measure: mm; tolerance is ± 0.38 mm, unless otherwise indicated)

MECHANICAL SPECIFICATIONS		
Active Area	132.096 (W) x 99.072 (H) mm	
Dimensional Outline	153 (W) x 118 (H) x 9 (D) mm	
Weight	170 g	

## **DHA** 90-4064-003

#### **VALUE-ADD OPTIONS** (Partial listing—contact General Digital for additional selections)

TYPE	EXAMPLES
Overlays	Touch screens, EMI filters, heaters, vandal shields, more
Overlay Integration	Optical bonding or mechanical mount
Films	AR (antireflective), AG (antiglare), AR/AG, privacy, contrast, hydrophobic, more
Controllers	Video, LED backlight, heater, touch, OSD, custom, more
Integration	Can be integrated into most General Digital standard products, or designed into custom assemblies
Software	Software/firmware development and IV&V (Independent Validation & Verification) services available

#### **REVISION HISTORY**

REV. NO.	ECN NO.	DATE	DESCRIPTION	INITIAL
0	_	24 May 2017	Created document	MV
1	_	2 May 2020	Updated layout; added Reliability specifications; corrected Environmental errors	JDG



60 Prestige Park Road

East Hartford, Connecticut 06108

Phone 860.282.2900 | Toll-Free 800.952.2535

E-mail gdc\_info@generaldigital.com



999-4064-003r1

Information contained in this document is proprietary to General Digital Corporation and is current as of publication date. This document may not be modified in any way without the express written consent of General Digital. Product processing does not necessarily include testing of all parameters. General Digital reserves the right to change the configuration and performance of the product and to discontinue product at any time. The appearance of U.S. Department of Defense (DoD) visual informa-

tion does not imply nor constitute DoD endorsement.

© 2020 General Digital Corporation. All rights reserved. All product names are trademarks of their respective companies.

**QUALITY** 

MANAGEMENT

**SYSTEM** 

CERTIFIED